12V DOT/ECE LED High & Low Beam Headlight w Black Inner Bezel - Pre-assembled 2 Light Kit

Description 12V DOT/ECE LED High & Low Beam

Headlight w Black Inner Bezel - Pre-

assembled 2 Light Kit

 Height
 143.00 mm / 5.63 in

 Width
 143.00 mm / 5.63 in

 Depth
 82.50 mm / 3.25 in

Shape Round

Outer Lens Material Polycarbonate

Outer Lens ColorClearBezel ColorBlack

Mounting Hardware Description (x1) Stainless steel brackets and bolts

-40 °C / -40 °F

Retrofits HD Road Glide (2014 and older)

Minimum Operating

Temperature

Maximum Operating 65 °C / 149 °F

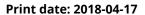
Temperature

Connector or Wiring H4

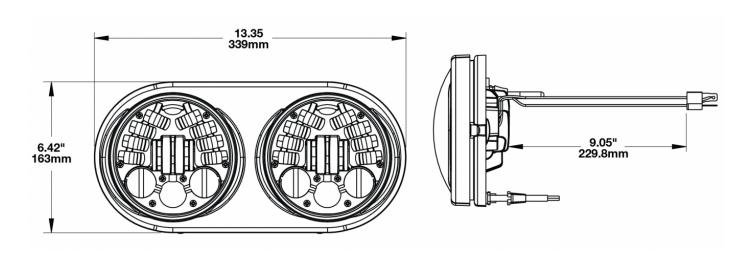
Mating ConnectorH4, AMP#172615-2Product Weight5.00 lbs / 2.27 kgsShipping Weight6.45 lbs / 2.93 kgs







12V DOT/ECE LED High & Low Beam Headlight w Black Inner Bezel - Pre-assembled 2 Light Kit



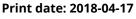
ELECTRICAL SPECIFICATIONS

Input Voltage12V DCOperating Voltage9-16V DCBlack WireGroundWhite WireHigh BeamYellow WireLow BeamRed WireFront Position

Current Draw 3.80A @ 12V DC (Low Beam)

6.40A @ 12V DC (High Beam) 0.42A @ 12V DC (Front Position)

8.40A @ 12V DC (Low Beam at Full Lean)





12V DOT/ECE LED High & Low Beam Headlight w

Black Inner Bezel - Pre-assembled 2 Light Kit

REGULATORY STANDARDS COMPLIANCE









ECE Reg 113 FMVSS 108 Table XX SAE J575

ECE Reg 50 IEC IP67 SAE J584

PHOTOMETRIC SPECIFICATIONS

Raw Lumen Output 7,020 (High Beam); 4,240 (Low

Beam

Effective Lumen 3,200 (High Beam); 2,040 (Low

Output Beam)

Nominal LED Color 5000 K

Temperature

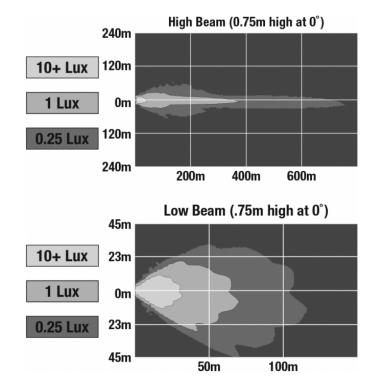
Beam Pattern(s) Forward Lighting - High Beam

(DOT/ECE)

Forward Lighting - Low Beam

(DOT/ECE)

Signalization - Front Position



12V DOT/ECE LED High & Low Beam Headlight w Black Inner Bezel - Pre-assembled 2 Light Kit



INSTALLATION & APPLICATION INFORMATION

The headlights are designed to operate in a 2 lamp array. It requires 2 lamps to meet the legal requirements for both the high and low beams.

Headlight must be securely mounted and properly aimed such that the beam pattern cut off line complies with all applicable regulations. If you are not familiar with the legal requirements for aiming your headlights, please see a professional service provider. We recommend that headlights are aimed with a headlight aiming system for proper alignment.

ADDITIONAL INFORMATION

Note about Front Position: The front position light is a requirement outside the United States. **If your bike is operated in the United States you do NOT need to connect this wire (red)** unless your bike is equipped with a front position light.

SUITS THESE PRODUCTS

NON-ADAPTIVE



Road Glide® 5.75"

Dual Headlights

Motorcycle LED

Headlights - Model

8692

